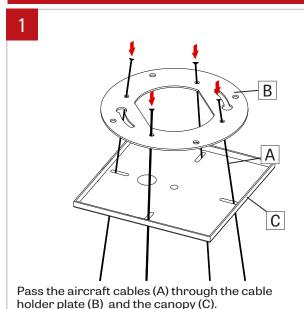
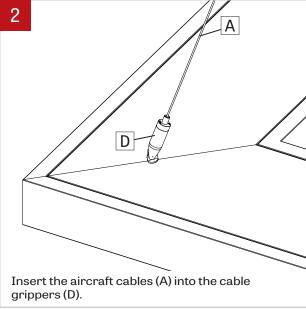
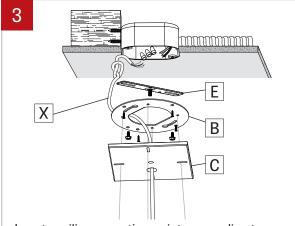


IMPORTANT: Installation instructions are shown with 18"x18" Fortex 3 and applies to all Fortex 3 sizes

NOTE: Wire dimming conductors as Class 1







Locate ceiling mounting points according to supplied client drawing. Pass the power cord through the canopy, make a knot in the power cord (X) and then connect it to the ceiling power feed. Install the junction box cross bar (E), cable holder plate (B) and canopy (C).

