

Forma





Showing 24-inch **Tote** in textured matte white with textured matte black flange

Forma Geometry taking shape

The clean lines and elegant profiles of our decorative Forma pendants are what make them remarkably versatile luminaires. Timeless and inviting, the Caret, Tote, and Cupola fixtures can enhance any interior setting with architectural purity and topquality performance. Armed with our Unity Pointed (UP) technology, the luminaires deliver lens brightness uniformity across all shapes and sizes within the same lumen output.

- **3 shapes:** Caret, Tote, and Cupola
- 2 sizes (Caret and Cupola):8" and 12"
- **3 sizes (Tote):** 8", 12", and 24"
- Static White, Duo, Sola, Full Spectrum and Bios
- 2 standard and31 premium colors

Caret

Tote

Cupola





Showcasing three 8-inch **Cupolas** over the kitchen Island and two 12-inch **Carets** in the living space

Performance

The Forma Caret, Tote, and Cupola illuminate with exceptional visual comfort thanks to our High-Efficiency Lambertian Optic (HLO), a thermoformed diffusing acrylic lens that delivers excellent light source obscuration values.

Both the Tote 12" and Tote 24" offer an uplight/indirect component to provide a soft ambient glow to the illumination.

Upto 6400 lm


Up to

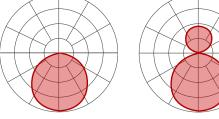
101 lm/W

Features

UP technology

Unity Pointed (UP) technology allows for luminaires of different shapes and sizes within the same lumen output to emit identical luminous intensity values precisely measurable down to the square inch.





Direct

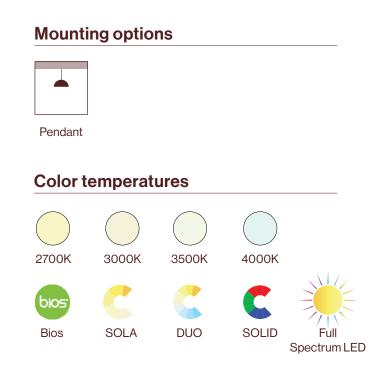
Direct/indirect





Featuring 12-inch and 8-inch Cupolas in Textured matte black with a Textured matte white flange

Versatility

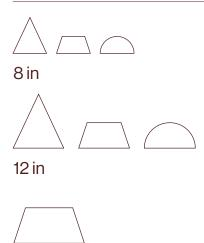


Color rendering options 80 CRI, 90 CRI and 95 CRI

Color finishes



Shapes and sizes





Distributions

Direct Direct/Indirect (Tote only)



Forma

