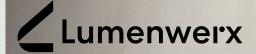
MINI PIVOT

Linear

Slim Lines with Powerful Impact



Mini Pivot



Recessed, Surface, Pendant

Prism & HLO Optics

Linx & Corner Connectors

Direct, Direct/Indirect, Indirect

Fixed in position

PRISM, HLO

With the same crisp and clean aesthetic as its Mini Pivot Track counterpart, Mini Pivot Linear fixtures are track-free lighting units that can be used in conjunction with Mini Pivot Track modules in comprehensive lighting designs, or they can serve as lighting solutions on their own for applications requiring uniform and consistent lighting effects throughout a space. Recessed, surface, or pendant mounted, Mini Pivot Linear delivers direct light distribution with HLO (High-Efficiency Lambertian Optic) or Prism lensing options.


2

Mountings





Mini Pivot recessed is a small track system that doesn't take up much plenum or wall depth at just 1.5 inches, Mini Pivot recessed can be fitted into walls or ceilings with ease.




Mini Pivot Recessed Wall to Ceiling offers clean corners on the vertical plain.



SURFACE

Mini Pivot surface is a small scale track system that uses Corner connectors to join tracks, offering added flexibility for creating patterns.




SURFACE ON GRID

Mini Pivot Surface on Grid is a lock and clip system that can move with infinite rotation and angles. Compatible with Tegular and other traditional grid systems.



PENDANT

Mini Pivot pendant allows for your modules and tracks to be placed in direct and indirect direction, adding dimension to an overall lighting design.



Throughout: Pendant mounted Mini Pivot Linear Prism and HLO fixtures.

A symmetrical sequence of pendant mounted Linears provides for a comfortable, well-balanced learning space.

6

Versatility

MOUNTING OPTIONS

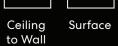


Recessed











Surface on grid

Pendant

DISTRIBUTIONS








Indirect

Direct Direct/Indirect

COLOR TEMPERATURES













4000K



Full Spectrum

COLOR RENDERING OPTIONS

80 CRI, 90 CRI and 95 CRI

PRISM LOUVER FINISHES









Graphite

MODULES



Prism



SURFACE & RECESSED CORNERS





Horizontal

LINX FOR PENDANT





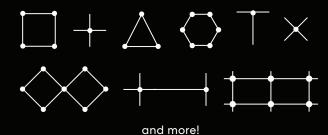


2-way horizontal

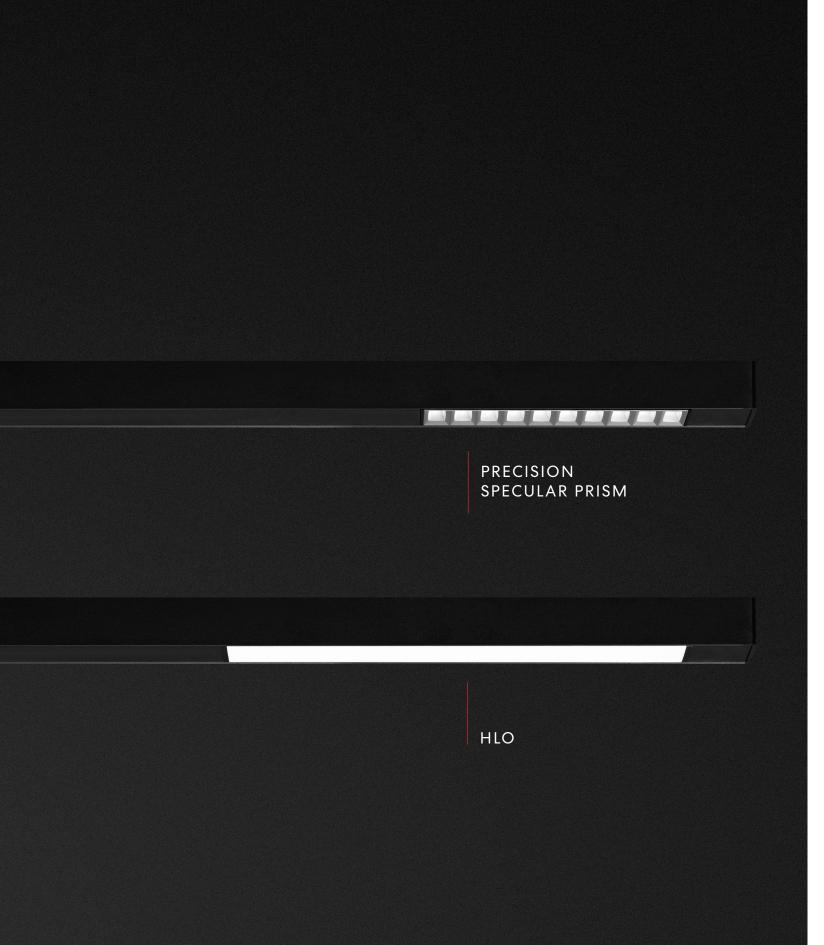
3-way horizontal

4-way horizontal

CUSTOM SHAPES







Mini Pivot PRISM, HLO, BLANKS

Low UGR < 10

Up to 700 Im/ft

Prism: 7", 14", 28"

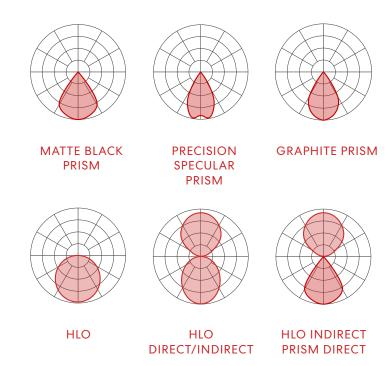
3 Prism Colors

HLO: 1', 2', 3', 4'

The Mini Pivot Prism luminaire, equipped with our Diamond Prism Optic (DPO), emits a luxurious quality of light, soft and glarefree, wrapping around subjects with subtle graduated shadows.

The Mini Pivot HLO luminaire represents a premium everyday solution with its understated elegance and distribution of clean, uniform light with smooth beam edges.


Blanks are used to mask unlit tracks. With their unassuming appearance, they can enhance the visual interest of a space or quiet down an area. For precise fittings, they can be easily cut in the field.

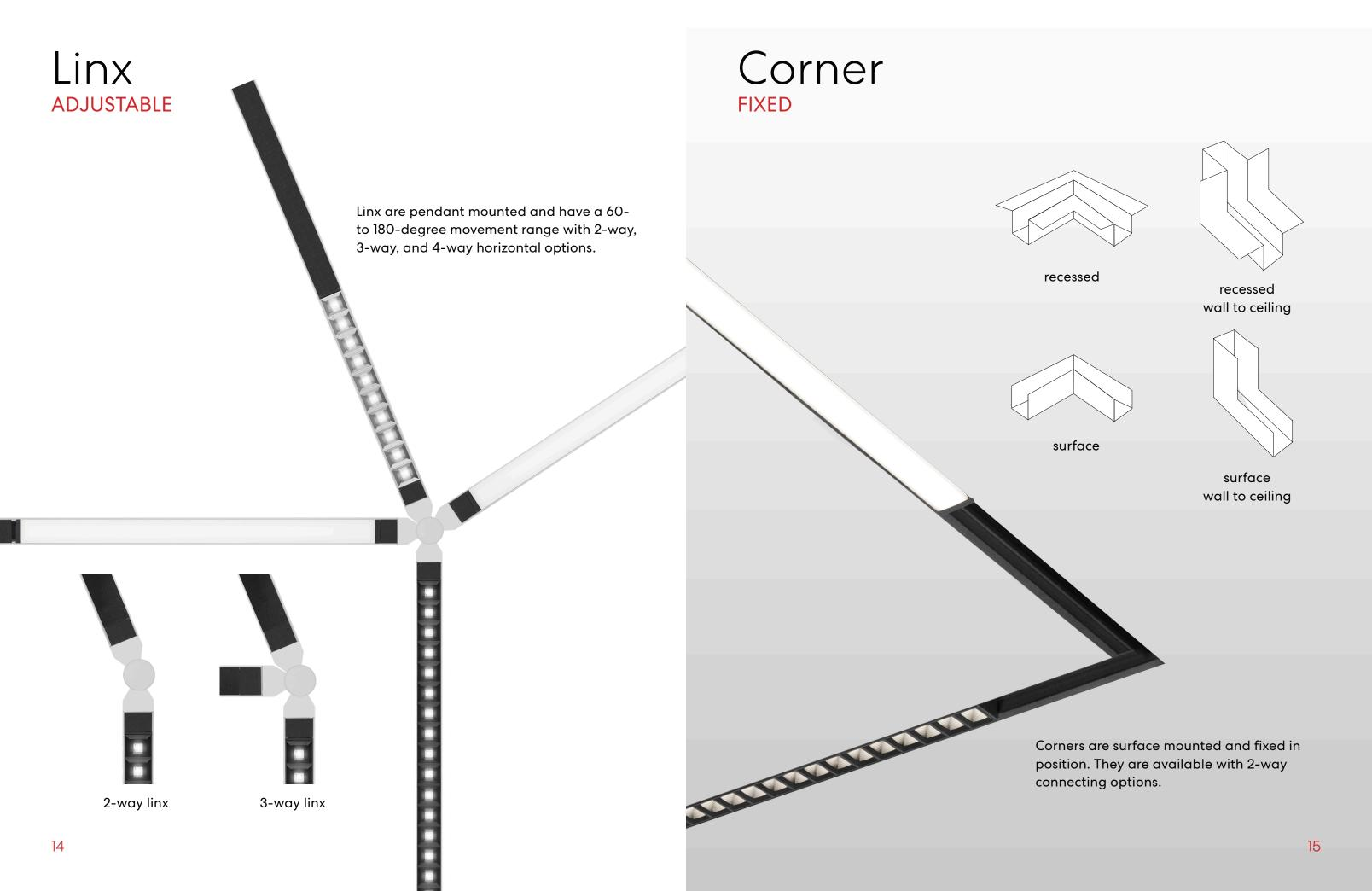


Throughout: Mini Pivot HLO, Prism, Blanks, and Dot 1.5" modules mounted on Mini Pivot Surface on Grid Track with Corner connectors.

Inset: Surface on Grid mounted Mini Pivot Linear Prism fixtures with Corner connectors.

Mini Pivot - A multitasking maven that rules the grid.







Upper left to upper right: Pendant mounted Mini Pivot Linear HLO Pattern with 2-way, 3-way, and 4-way Linx connectors Upper left: Mini Pivot Prism and Caret modules mounted on Mini Pivot Recessed Track

Upper right: Recessed mounted Mini Pivot Linear Prism/Blanks

Design a light pattern that turns fixtures into features.

16 17

