




# WALL



#### **DESCRIPTION**

Poly's geometric forms, appropriately scaled for use as discrete luminaires, offer new opportunities for creative approaches to general lighting. Poly rectangular wall can distinguish a variety of special areas. The open form is airy and features a compact 2.5" profile (drivers are remote). Poly neatly complements recessed modular luminaires. Efficacies up to 121 LPW, multiple lumen outputs and electrical options make Poly practical, as well as creative.

PROJECT:	
TYPE: NOTES:	

#### **ORDER GUIDE**

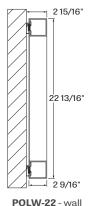
# up to 121 lm/w performance

POLW	22	ULO	LED				
LUMINAIRE ID	SIZE	OPTICS	LIGHT SOURCE	CRI	LUMEN PACKAGES	COLOR TEMP.	VOLTAGE
POLW - poly wall	<b>22</b> - 2'X2'	<b>ULO</b> - Uniform	LED - high	<b>80</b> - 80CRI	<b>2400</b> - min. low output 2400lm	<b>27</b> - 2700k	120 - 120V
		Lambertian Optic	performance LED	<b>90</b> - 90CRI	<b>4000</b> - medium output 4000lm	<b>30</b> - 3000k	<b>277</b> - 277V
					#### - other required Im	<b>35</b> - 3500k	<b>UNV</b> - 120V-277V
						<b>40</b> - 4000k	<b>347</b> - 347V (not
							available with Lutron)

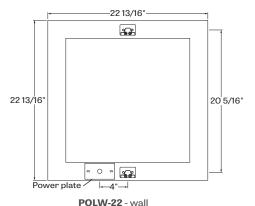
	RDB	1	DMB		
DRIVER	REMOTE DRIVER BOX	ELECTRICAL	MOUNTING	FINISH	OPTIONS
<b>D1</b> - 1% dimming 0-10V	RDB - Remote driver box	1-1 circuit	DMB - drywall	<b>W</b> - matte white	FU - fuse
<b>DA</b> - Dali			mounting bracket	CF# - custom finish	CU - custom
LTEA2W - Lutron 1% - 2 wire FF 120V				specify RAL#	
LDE1 - Lutron Hi-lume 1% Eco					
LDE5 - Lutron 5% EcoSystem					

See page 3 for ordering code detailed information

### **SECTION VIEW**



## **TOP VIEW**



File Name: POLY22-WALL-SPEC

Page: 1 / 4

July 25, 2019



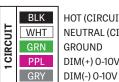


# **WALL**

# **ELECTRICAL CIRCUITS**

#### **DIMMING 0-10V -**

1 Circuit



HOT (CIRCUIT-1) NEUTRAL (CIRCUIT -1) GROUND DIM(+) 0-10V

**NOTE**: MUST FOLLOW WIRE SIZE AND MAXIMUM LENGTH FOR DIMMING APPLICATIONS.

## LUTRON 1% 2-wire FF 120V -

1 Circuit



HOT **NEUTRAL** GROUND

**NOTE**: MUST FOLLOW WIRE SIZE AND MAXIMUM LENGTH FOR DIMMING APPLICATIONS.

## LUTRON LDE11%/LDE55% EcoSystem -

1 Circuit



HOT NEUTRAL GROUND

E1 To EcoSystem
Digital Link

**NOTE**: MUST FOLLOW WIRE SIZE AND MAXIMUM LENGTH FOR DIMMING APPLICATIONS.



File Name: POLY22-WALL-SPEC

Page: 2/4



### WALL

#### **OPTICS**

The **Uniform Luminous Optic (ULO)** drop lens of thermoformed acrylic provides three luminous faces with subtle uplight.

#### LIGHT SOURCE - LED

Custom array of mid-flux LED's are mounted directly to the housing for optimal thermal performance. Available in 3000K, 3500K, 4000K and 5000k with a minimum 80 CRI and an option for 90 CRI with elevated R9 value. Color consistency maintained to within 3 SDCM. LEDs operated at reduced drive current to optimize efficacy and lumen maintenance.

All LEDs have been tested in accordance with IESNA LM-80-08 and the results have shown L80 lumen maintenance greater than 60,000 hours. Absolute product photometry is measured and presented in accordance with IESNA LM-79, unless otherwise indicated.

#### **PERFORMANCE AT 4000K**

LED output	Color Temp	Watts	Nominal Delivered Lumens	Efficacy LPW
low output	4000K	20	2400	121
medium output	4000K	34	4000	117

#### **ELECTRICAL REMOTE**

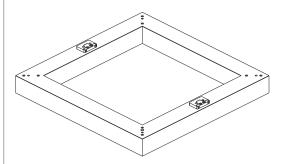
Driver features factory-set adjustable output current with universal (120-277VAC) input. Dimmable from 100% to 1% with 0-10V dimming control. Rated life (90% survivorship) of 50,000 hours at 50°C max. ambient (and 70°C max. case) temperature. At maximum driver load: Efficiency>84%, PF>0.9, THD<20%. Other specifiable options include Lutron Hi-Lume 1% (specify 2-wire or Ecosystem Dimto-Off), Lutron 5-Series (5% Ecosystem), DMX (RDM compatible) and DALI protocol drivers. All of our standard 0-10V drivers are NEMA 410 compliant.

### REMOTE DRIVER

The factory-provided remote driver enclosure is accessible from below both drywall and grid ceilings.

#### **MOUNTING OPTIONS**

Fixtures may be mounted to the wall using a bracket.



#### **FINISH**

95% reflective, matte white powder coating

#### CONSTRUCTION

**Reflector plate (LED holder)** - Die formed cold rolled sheet steel 18 gauge thick, 95% reflective matte white painted

Lens - white acrylic

Wall bracket - die cast aluminum, matte white powder coating

#### WEIGHT

POLY 2X2 - 7.02lbs - 3.18kg

#### **CERTIFICATIONS**

**ETL** - Rated for Indoor Dry/Damp locations. Conforms to UL Standard 1598 and certified to CAN/CSA Standard C22.2 No. 250.0.

#### **WARRANTY**

LumenWerx provides a five-year limited warranty of electrical and mechanical performance of the luminaires, including the LED boards, drivers, and auxiliary electronics. LumenWerx will repair or replace defective luminaires or components at our discretion, provided they have been installed and operated in accordance with our specifications. Other limitations apply, please refer to the full warranty on our website.

Intertek

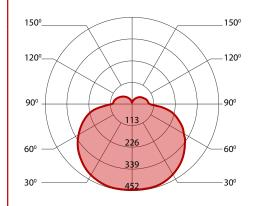
File Name: POLY22-WALL-SPEC

Page: 3 / 4



# WALL

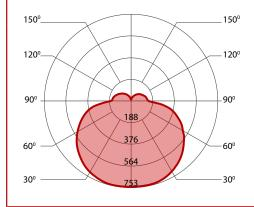
# 2400 LUMEN AT 80CRI - LOW OUTPUT



#### **PERFORMANCE**

LED output	Color Temp	Watts	Nominal Delivered Lumens	Efficacy LPW
low output	3000K	20.5	2400	116
low output	3500K	20.5	2400	117
low output	4000K	20	2400	121

# **4000 LUMEN AT 80CRI - MEDIUM OUTPUT**



### **PERFORMANCE**

LED output	Color Temp	Watts	Nominal Delivered Lumens	Efficacy LPW
medium output	3000K	35.5	4000	112
medium output	3500K	35.5	4000	113
medium output	4000K	34	4000	117

