## Petite

1" POINT SOURCE FAMILY






### Redefining small.

From a product line whose smallness is its strength, the Petite family stands tall with features that elevate spaces with exceptional precision and quality.








### Petite Family

Through 1" lens apertures, these true-to-size, meticulously engineered downlight, multi-aperture and cylinder luminaires discreetly breathe light into spaces with straightforward sophistication and plentiful power.



## Illuminate with Elegance

**OPTICS** 

### The CircaFlex<sup>TM</sup> advantage

Our CircaFlex<sup>™</sup> optic technology enables low glare, soft beam angles, precise distribution with no spill, and a wall wash\* that is uniform from wall to ceiling.

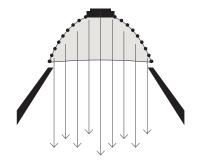
Precise distribution

Remarkable visual comfort

UGR <7

35°, 45°, 60° & wall wash\*

95 CRI



Our proprietary CircaFlex<sup>TM</sup> Optic uses advanced TIR beam control technology to allow light to follow an intended optical path.



MULTIPLE TRIM OPTIONS



10

Flangeless / Trimless

Trimless millwork Trimless drywall mudplate



Flush Flanged



Flanged



Wall Wash
Shown with a Flanged Trim



Glow Ring

## Petite Downlights

#### FIXED, ADJUSTABLE & WALL WASH OPTIONS

Delivering an impressive 1100 lumens, Petite downlights are designed for new construction and can be tailored to meet the needs of any application as single or multi-aperture fixtures. With fixed, adjustable or wall wash configurations, Petite offers vast design versatility.

1100 lm

]¾" shallow profile\* Adjustability from below the ceiling

Dim-to-warm & Tunable White options Remote & integral driver

IC-rated & non-IC-rated

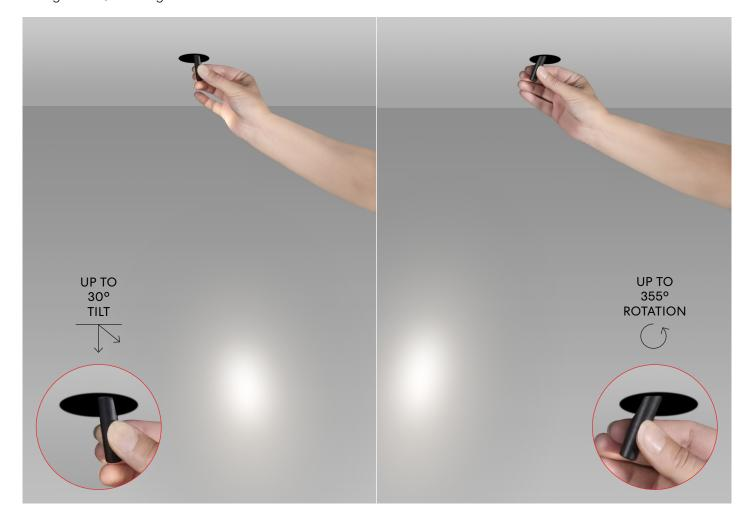
## Petite Adjustable

### Light where you want it

The Petite Adjustable configuration option features a cut-cone design and a hot aiming function enabled by the Petite Optical Adjustment Tool, which allows for quick, post-installation tilting up to 30° and rotation up to 355°.

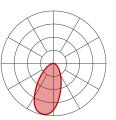
#### HOT AIMING FEATURE

Easy, tool-enabled tilting and rotation adjustments can be made while the light is on, allowing users to observe their modifications in real time.





### Petite Wall Wash



### UNIFORM ILLUMINATION FROM CEILING TO FLOOR

The Petite Wall Wash configuration achieves a uniformity ratio of 3.8:1 (max/min)\*, delivering smooth vertical illumination with a gentle gradient, and soft visual cut-off.

#### WALL WASH TRIM OPTIONS






Flush Flanged

Flanged




# L-Vortex<sup>TM</sup> our most innovative heat management technology

## PETITE IS OPTIMIZED FOR ANY CEILING CONDITION



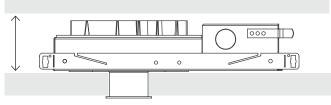
Petite Downlights showcase the patented\* L-Vortex™ heat sink technology, which uses a low profile, spiral fin design to create a vortex of air that effectively prevents the LED from overheating and ensures optimal performance. This design not only enhances the lifespan of the luminaire but also allows for seamless integration into any ceiling type whether IC-rated or non-IC-rated.



# Use it everywhere

Petite's L-VortexTM heat management technology is optimized for all plenum conditions and can be installed as IC-rated or Non-IC-rated with the same footprint.

Petite Downlights can be integrated into any ceiling material, from drywall, to acoustic tiles to millwork and more.




PLENUM CLEARANCE

**CEILING MATERIALS** 

Profile as low as 1 3/4"







# A wealth of applications

Whether you need focused beams of light on a specific spatial feature or widespread beam angles to create soft, general illumination, Petite downlights represent solutions across residential, retail, hospitality, offices, and other applications. The luminaires seamlessly integrate into various environments, offering a contemporary touch combining functionality, performance, and stylish design.



Petite | Redefining small 25 Petite | Redefining small

### Overview

### Downlights & Multi-Apertures

SHAPES	APERTURE SIZE	COLOR RENDERING OPTIONS
Round	]"	80+, 90+, 95+
COLOR TEMPERATURES	CONFIGURATIONS	BEAM ANGLES
2700K Sola	DOWNLIGHTS MU	ILTI-APERTURES
	Adjustable	Adjustable 35°
3500K	Fixed	Fixed 45°
○ 4000K	Wall wash	Wall wash 60°
TRIM STYLES	TRIM FINISHES	MULTI-APERTURE CONFIGURATIONS
Flangeless / Trimless	Textured Matte Black	00 1x2
Flush Flanged Trim	Textured Matte White	000 lx3
Flanged Trim	Champagne	
O Glow Ring Trim	Custom RAL	
CERTIFICATIONS		
L Dry, Damp locations	IC IC-Rated Option	D Declare label
w WELL	<b>CP</b> Chicago Plenum	<b>5</b> 5-year warranty



## Petite Cylinders

The Petite Cylinder combines style and performance. With **900 lumens delivered**, the luminaire is available with multiple options to customize your lighting design, from various beam angles to a range of finishes that can seamlessly blend into your décor while providing the lighting you need.

Petite cylinder glow ring

APERTURE SIZ

ויין

BEAM ANGLES

35°, 45°, 60°

MOUNTING OPTION


Pendant & Surface

Petite cylinder champagne

TRIM OPTIONS

Bevel & Glow Ring

Dim-to-warm & Tunable White options



# Multitude of options

Cylinders

The Petite Cylinder is true-to-size, encased in minimalist housing, and elegantly detailed with the option of a bevel or glow ring baffle.

CYLINDER HEIGHTS

6", 9", 12", 18" & custom Multiple canopy options

Remote & integral driver

#### **CANOPY OPTIONS**




Flat 3" round canopy

Flat round canopy, 4" octagonal j-box

Deep round canopy, driver in canopy

Conduit feed, round canopy



33



SHAPES	APERTURE SIZE	COLOR RENDERING OPTIONS	HEIGHTS
Round	]"	80+, 90+, 95+	6", 9", 12", 18", + Custom
COLOR TEMPERAT	URES	MOUNTING OPTIONS	CONFIGURATIONS
<ul><li>2700K</li><li>3000K</li><li>3500K</li><li>4000K</li></ul>	Sola Duo	Pendant Surface	Fixed
BEAM ANGLES	TRIM STYLES	BAFFLE FINISHES	HOUSING FINISHES
35° 45° 60°	○ Bevel ○ Glow Ring	<ul> <li>Textured Matte Black</li> <li>Textured Matte White</li> <li>Champagne</li> <li>Specular</li> <li>Semi-specular</li> <li>Custom RAL</li> </ul>	<ul><li>Textured Matte Black</li><li>Textured Matte White</li><li>Champagne</li><li>Custom RAL</li></ul>
CERTIFICATIONS			
L Dry, Dar	np locations	<ul><li>D Declare label</li><li>5 5-year warranty</li></ul>	

