



CHROMAWERX TUNABLE WHITE AND DIM TO WARM

IMPORTANT: a qualified DMX integration consultant is required to ensure proper installation and function of any DMX network



DESCRIPTION

Vega is an efficient architectural LED troffer with a distinctive luminous shielding that features a median textured optic. Using advanced LED engines, Vega provides highly efficient illumination and offers

PROJECT:

APPROVED BY: SIGNATURE:

comprehensive ceiling, electrical, and controls options in 2x2, 1x4, and 2x4 sizes. Vega is an ideal vehicle for ChromaWerx white tuning in education,

office, and healthcare applications where modular

luminaires are used. See separate spec sheets for

Grid - shown with MTO and HLO optics other available mountings.

up to 115 lm/w performance

IC RATED

DMX WALL CONTROLS To specify see pages 5 to 10

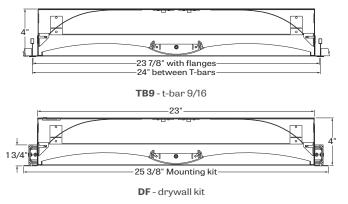
ORDER GUIDE

VEGR	22	МТО	HLO	LED			
LUMINAIRE ID	SIZE	CENTER OPTICS	SIDE OPTICS	LIGHT SOURCE	CRI	LUMEN PACKAGES	CHROMAWERX
VEGR - vega recessed	22 - 2'x2'	MTO - Median Textured Optic	HLO - High- Efficiency Lambertian Optic	LED - high performance LED	80 - 80CRI 90 - 90CRI	2300 - min. low output 2300lm 3200 - medium output 3200lm 4200 - max. high output 4200lm #### - other required Im	DUO - tunable white 2 channel control 27k to 65k SOLA - dim to warm single channel control 22k to 35k

		1			
VOLTAGE	DRIVER	ELECTRICAL	MOUNTING	FINISH	OPTIONS
120 - 120V	DMX - to specify see pages 5 to 10	1-1 circuit	TG9 - tegular 9/16"	W - matte white	FU - fuse
277 - 277V	DA - Dali (duo only) local on-site		TG15 - tegular 15/16"	CF# - custom	FWC - flexible whip
	commissioning is required		TB9 - t-bar 9/16"	finish	cable (6' std)
	0-10 - Single 0-10V input (Sola) or dual		TB15 - t-bar 15/16"	specify RAL#	AR - air return (for
	0-10V input for CCT/Intensity (Duo)		ST - screw slot t-bar		grid only)
	PSQO - Lutron T-Series 1% Tunable White		DF - drywall kit		CP - Chicago Plenum
					CU - custom

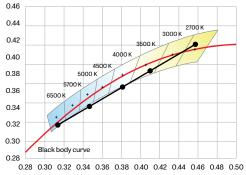
See page 2 for ordering code detailed information

CROSS SECTION





ANSI C78.377-2015



File Name: VEGA-22-TW-RECESSED-SPEC

Page: 1 / 11 August 6, 2019



www.lumenwerx.com (T) 514-225-4304 (F) 514-931-4862 © All rights are reserved to LumenWerx ULC. LumenWerx ULC. reserves the right to change or modify product specifications without notification



CHROMAWERX TUNABLE WHITE AND DIM TO WARM

OPTICS

CENTER LENS - MEDIAN TEXTURED OPTIC (MTO) - Median Textured Optic (MTO) shielding consisting of ribbed diffusing center element.

SIDE LENS - HIGH EFFICIENCY LAMBERTIAN OPTIC (HLO) - Curved sides of

diffusing 0.075" thick acrylic with 90% transmission and good source obscuration. Luminaire brightness is controlled by the flux-to-shielding area ratio in addition to offering a gentle gradient from center to edge.

LIGHT SOURCE - LED

LED output	Color Temp	Watts	Nominal Delivered Lumens	Efficacy LPW
low output	4000K	20	2300	115
medium output	4000K	29	3200	110
high output	4000K	40	4200	104

Lumen Adjustment Factors

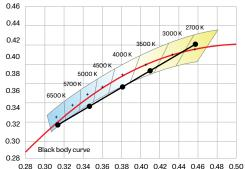
2700K	0.917	
3000K	0.959	
3500K	0.988	
4000K	1.000	
6500K	1.053	

Custom array of alternating color temperature mid-flux LED's are mounted directly to the housing for optimal thermal performance. For the Duo products, a color temperature range from 2700K-6500K is achievable with color points on or below the black body curve. For the Sola products, a color temperature range from 2200K-3500K is controlled synchronously with intensity. Color consistency between fixtures is maintained to within 3SDCM. LEDs are operated at reduced drive current to optimize efficacy and lumen maintenance.

All LED's have been tested in accordance with IESNA LM-80-08 and the results have shown L80 lumen maintenance greater than 60,000 hours. Absolute product photometry is measured and presented in accordance with IESNA LM-79, unless otherwise indicated.

CHROMAWERX - TUNABLE WHITE

ANSI C78.377-2015



ChromaWerx Sola is single-channel control that dims output while warming the color temperature in a pre-determined relationship. A simple digital or analog control sends a common signal to dual output digital drivers, which are programmed to adjust a specially populated LED array to emulate the effect of dimming a filament source. Dimming range is programmable but the default option runs from 3500K at 100% of full power to 2200K at 5% of full power. CRI is maintained above 80 throughout the dimming range.

ChromaWerx Duo is two-channel control. It uses an analog (0-10V) protocol for separate control of luminaire CCT and intensity or a digital (DMX, DALI) protocol for synchronous control of both warm and cool LED arrays to enable the user to set color temperature and light output. Commonly called "tunable white", ChromaWerx two-channel control provides the range of warm (2700K) to cool (6500K) color that can be useful for helping to entrain circadian rhythms, stimulate alertness for improved educational and work productivity, and compensate for jet lag, among other applications. The ChromaWerx drivers are programmed to limit maximum light output and power usage across all color temperatures. CRI is maintained above 80.

File Name: VEGA-22-TW-RECESSED-SPEC

Page: 2 / 11

August 6, 2019



www.lumenwerx.com (T) 514-225-4304 (F) 514-931-4862 © All rights are reserved to LumenWerx ULC. LumenWerx ULC. reserves the right to change or modify product specifications without notification

VEGA 2x2 LED



CHROMAWERX TUNABLE WHITE AND DIM TO WARM

ELECTRICAL

DMX (Duo only)

Factory-set, adjustable output current, multi-channel LED driver with universal (120-277VAC) input. Using DMX wall controls (optionally supplied by LumenWerx) or an existing DMX control system, two channels of LEDs (warm-white & cool-white) are independently adjustable. Each DMX driver has multiple output channels that can be independently addressed at the factory or on-site using built-in RDM (Remote Device Management) functionality. Dimming range from 100%-0%. At maximum driver load, efficiency<89%, PF>0.9, THD<20%.

Dali (Duo Only)

Factory-set, adjustable output current LED driver with universal (120-277VAC) input. Using an existing DALI control system (supplied by others), one control channel adjusts the fixture color temperature, and the other control channel adjusts fixture brightness. Dimming range from 100%-0%. At maximum driver load, efficiency<86%, PF>0.9, THD<20%.

0-10V (Sola)

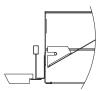
Factory-set, adjustable output current LED driver with universal (120-277VAC) input. Using a single 0-10V control signal, the light output warms in color temperature as it dims down to 1% and 2200K. At maximum driver load, efficiency<86%, PF>0.9, THD<20%.

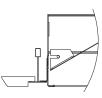
0-10V (Duo)

Factory-set adjustable output current LED driver with universal (120-277VAC) input. Controlled via two individual 0-10V signals, one for setting light output down to a minimum of 1% and the other for adjusting the CCT (default range of 2700K-6500K). Rated life of 50,000 hours at 70°C maximum driver case temperature and 100% load conditions. Typical efficiency of 86%, PF>0.9, THD<20% at 100% load conditions.

MOUNTING OPTIONS

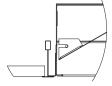
Recess mount into exposed or concealed T-Bar or Tegular grid ceiling





TG9 - tegular 9/16'

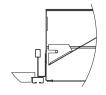
TG15 - tegular 15/16





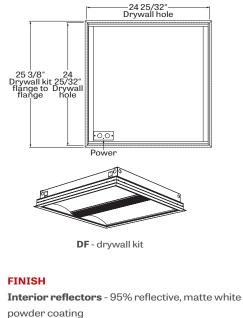
TB9 - t-bar 9/16'





ST - screw slot t-bar

A separate kit for mounting fixtures into drywall ceilings



Exterior - matte white powder coating.

Custom finish is also available.

Page: 3 / 11



August 6, 2019

File Name: VEGA-22-TW-RECESSED-SPEC

www.lumenwerx.com (T) 514-225-4304 (F) 514-931-4862 © All rights are reserved to LumenWerx ULC. LumenWerx ULC. reserves the right to change or modify product specifications without notification

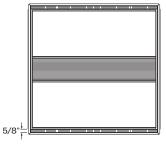




CHROMAWERX TUNABLE WHITE AND DIM TO WARM

OPTIONS

The air return option consists in a discreet, yet efficient, slot pattern integrated into the side flanges of the luminaire, allowing the airflow to exhaust into plenum space, creating a clean, pleasant look of the ceiling.



Air Return

CONSTRUCTION

Housing - Die formed cold rolled sheet steel 20 gauge thick, matte white powder coating.

Reflectors - Cold rolled steel 0.030" thick precisely die formed, 95% reflective matte white painted.

Interior brackets - Die formed cold rolled sheet steel 20 gauge thick. Center basket - Extruded Aluminum 0.07" nominal, matte white and lens made in clear PMMA precisely formed into optical micro-structures forms. Side lenses - Frost impact acrylic lens 88% transmissive. Drywall kit - Extruded Aluminum 0.07" nominal, matte white powder coating.

WEIGHT

Vega 2x2 - 16.08lbs.+2.51lbs. (drywall kit) - 7.3kg+1.14kg (drywall kit)

CERTIFICATIONS

ETL - Rated for Indoor Dry/Damp locations. Conforms to UL Standard 1598 and certified to CAN/CSA Standard C22.2 No. 250.0. **Chicago plenum** - City of Chicago Approved (CCEA) **IC rated** - suitable for direct contact with insulation.

WARRANTY

For all ChromaWerx products, LumenWerx provides a three-year limited warranty of electrical and mechanical performance of the luminaires, including the LED boards, drivers, and auxiliary electronics. LumenWerx will repair or replace defective luminaires or components at our discretion, provided they have been installed and operated in accordance with our specifications. Other limitations apply, please refer to the full warranty on our website.

Wall controllers are covered by the manufacturer warranty.

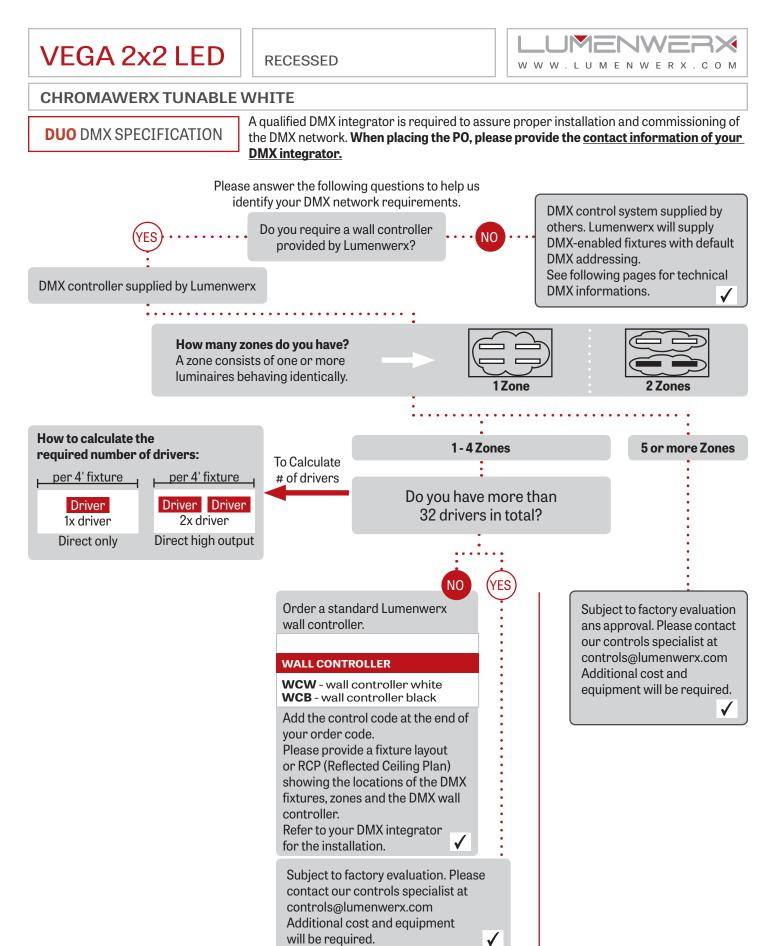


File Name: VEGA-22-TW-RECESSED-SPEC

Page: 4 / 11

August 6, 2019





File Name: VEGA-22-TW-RECESSED-SPEC

Page: 5 / 11

August 6, 2019



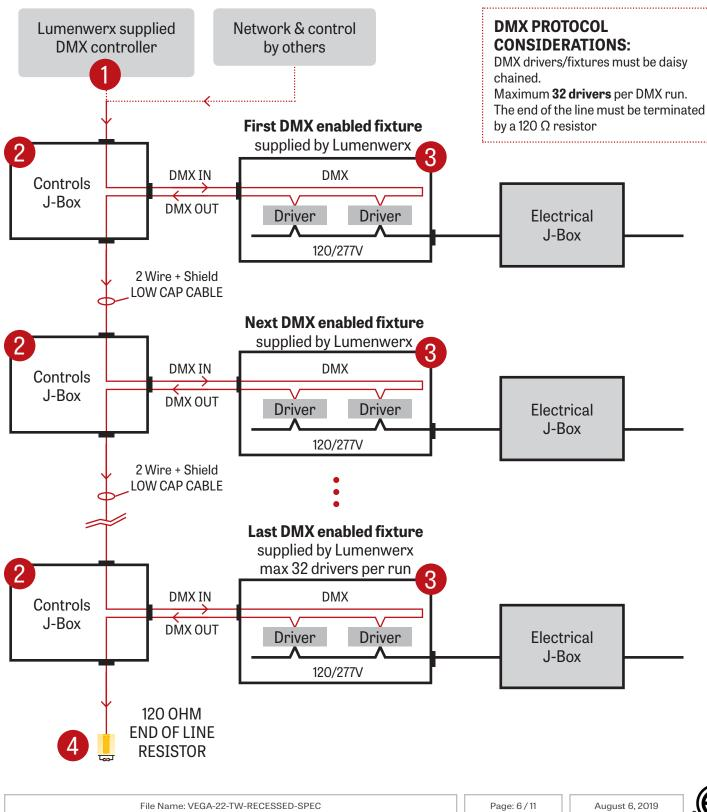
www.lumenwerx.com (T) 514-225-4304 (F) 514-931-4862 © All rights are reserved to LumenWerx ULC. LumenWerx ULC. reserves the right to change or modify product specifications without notification





CHROMAWERX TUNABLE WHITE

GENERIC DMX NETWORK ARCHITECTURE



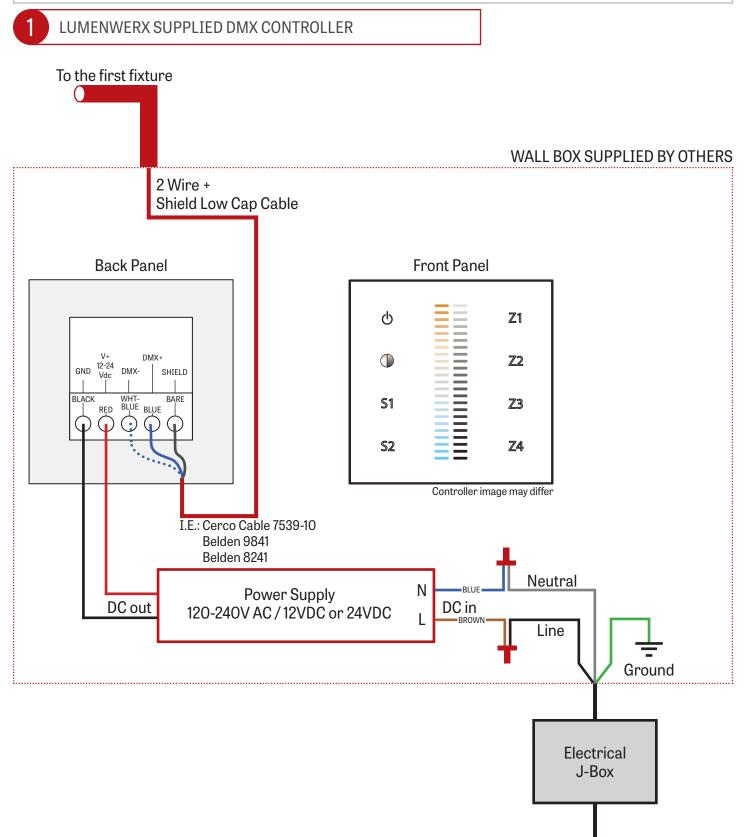
www.lumenwerx.com (T) 514-225-4304 (F) 514-931-4862 © All rights are reserved to LumenWerx ULC. LumenWerx ULC. reserves the right to change or modify product specifications without notification







CHROMAWERX TUNABLE WHITE



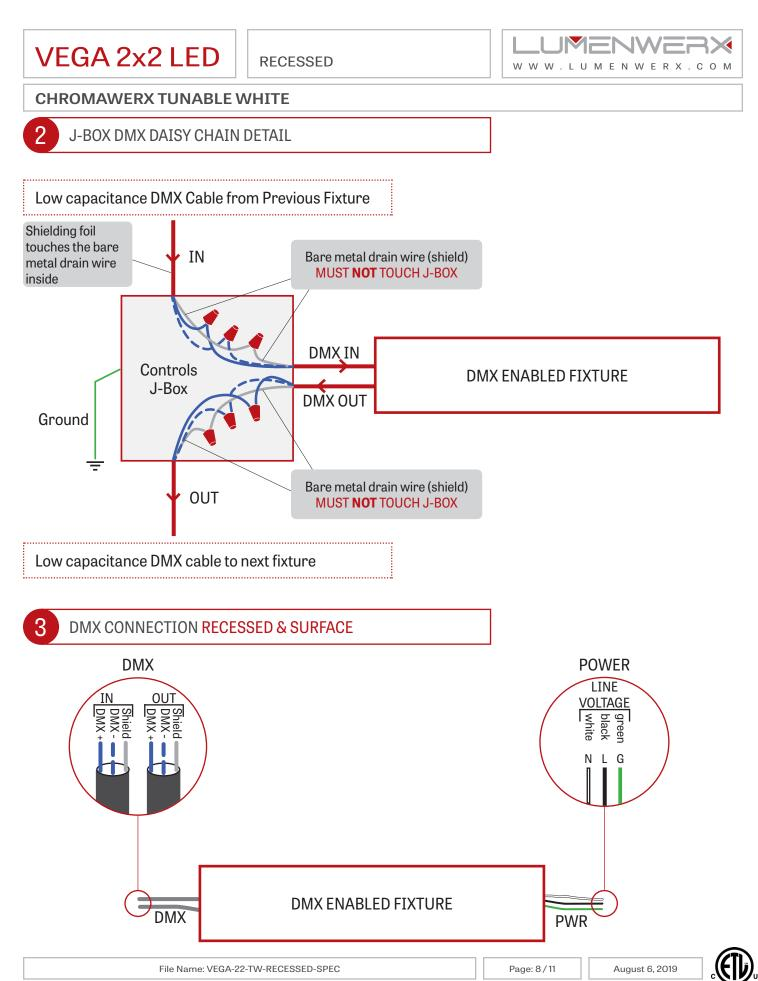
File Name: VEGA-22-TW-RECESSED-SPEC

Page: 7 / 11

August 6, 2019



www.lumenwerx.com (T) 514-225-4304 (F) 514-931-4862 © All rights are reserved to LumenWerx ULC. LumenWerx ULC. reserves the right to change or modify product specifications without notification



www.lumenwerx.com (T) 514-225-4304 (F) 514-931-4862 © All rights are reserved to LumenWerx ULC. LumenWerx ULC. reserves the right to change or modify product specifications without notification



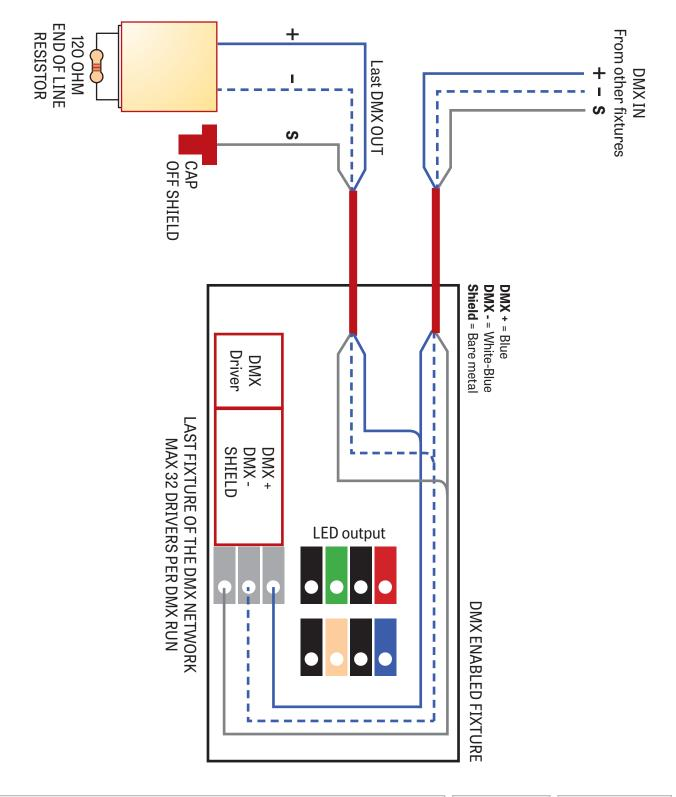
Δ

RECESSED



CHROMAWERX TUNABLE WHITE

DMX LAST FIXTURE DETAIL



File Name: VEGA-22-TW-RECESSED-SPEC

Page: 9 / 11



August 6, 2019

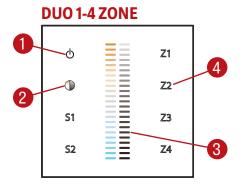
www.lumenwerx.com (T) 514-225-4304 (F) 514-931-4862 © All rights are reserved to LumenWerx ULC. LumenWerx ULC. reserves the right to change or modify product specifications without notification





CHROMAWERX TUNABLE WHITE

DMX WALL CONTROLLER



(1) Power:

(2) Brightness/CCT:	Use the color/brightness toggle button to chose between color/brightness. when Blue: brightness is selected, when Yellow: color is selected.
(3) Slider:	Depending on the mode chosen in 2, the slider will allow the user to set desired color or brightness.
(4) Zone select:	Up to 4 zones can be selected either independently or together. Once selected the commands will be sent to the zone identified

by a Blue LED.

Use this button to turn ON or OFF the fixture

Default DMX Addresses: 1 Warm 2 Cool

File Name: VEGA-22-TW-RECESSED-SPEC

Page: 10 / 11

August 6, 2019

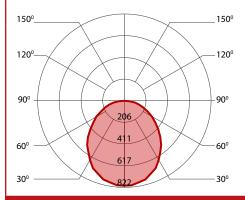


www.lumenwerx.com (T) 514-225-4304 (F) 514-931-4862 © All rights are reserved to LumenWerx ULC. LumenWerx ULC. reserves the right to change or modify product specifications without notification



CHROMAWERX TUNABLE WHITE AND DIM TO WARM

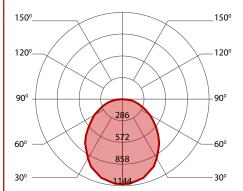
2300 LUMEN AT 80CRI - LOW OUTPUT



PERFORMANCE

LED output	Color Temp	Watts	Nominal Delivered Lumens	Efficacy LPW
low output	2700K	22	2300	105
low output	3000K	21	2300	108
low output	3500K	21	2300	111
low output	4000K	20	2300	115
low output	6500K	19.5	2300	119

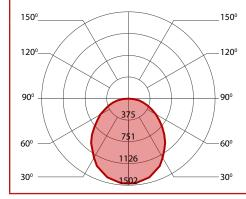
3200 LUMEN AT 80CRI - MEDIUM OUTPUT



PERFORMANCE

LED output	Color Temp	Watts	Nominal Delivered Lumens	Efficacy LPW
medium output	2700K	31.5	3200	101
medium output	3000K	31	3200	103
medium output	3500K	30	3200	106
medium output	4000K	29	3200	110
medium output	6500K	28	3200	114

4200 LUMEN AT 80CRI - HIGH OUTPUT



PERFORMANCE

LED output	Color Temp	Watts	Nominal Delivered Lumens	Efficacy LPW
high output	2700K	44	4200	96
high output	3000K	43	4200	98
high output	3500K	42	4200	101
high output	4000K	40	4200	104
high output	6500K	39	4200	108



File Name: VEGA-22-TW-RECESSED-SPEC

Page: 11 / 11

August 6, 2019

www.lumenwerx.com (T) 514-225-4304 (F) 514-931-4862 © All rights are reserved to LumenWerx ULC. LumenWerx ULC. reserves the right to change or modify product specifications without notification