DRIVER REPLACEMENT INSTRUCTION

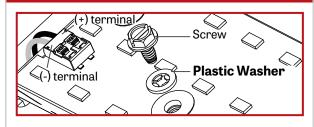


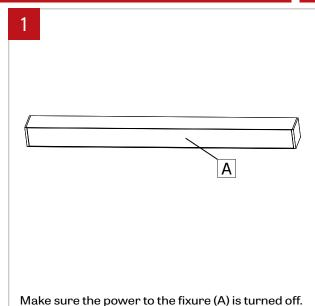
IMPORTANT: Installation instructions are shown with Via 4 and applies to all Via sizes NOTE: Wire dimming conductors as Class 1

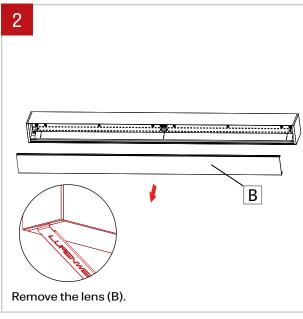


Reflector must be reinstalled with the screw and plastic washer that was originally supplied. If not, it can result in an electrical failure

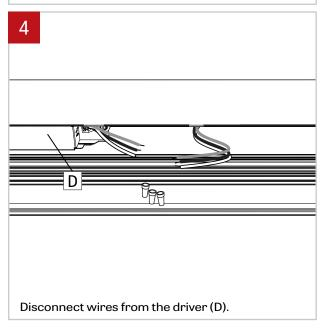
Make sure to reconnect the wires to the LED boards correctly

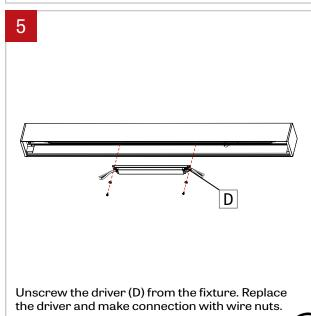










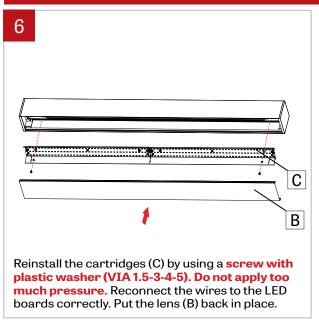


VIA 1.5-2-3-4-5

DRIVER REPLACEMENT INSTRUCTION



IMPORTANT: Installation instructions are shown with Via 4 and applies to all Via sizes





December 24, 2019