
VIA 4 LED

WALL DIRECT ASYMMETRIC V. 2



CHROMAWERX TUNABLE WHITE AND DIM TO WARM

IMPORTANT: a qualified DMX integration consultant is required to ensure proper installation and function of any DMX network



DESCRIPTION

Via 4 features our Asymmetrical Lens Optic for smooth, comfortable and efficient illumination of vertical surfaces. Via 4 Asymmetric offers a wide range of lumen packages, color choices, electrical and controls options. It is part of the larger

Via family, which includes visually coordinated recessed and mounted luminaires, as well as

PROJECT:	
TYPE:	
NOTES:	

HROMAWERX

other light distributions, including wall washing and symmetric optics. Via 4 is an ideal vehicle for ChromaWerx white tuning in education, office, and healthcare applications where modular luminaires are used.

Shown with ARO2 optics

ORDER GUIDE

up to 109 lm/w performance

See page 2 for ordering code detailed information

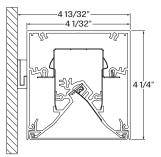
VIA4WD	ARO2	LED		
LUMINAIRE ID	OPTICS	LIGHT SOURCE	CRI	LUMEN PACKAGES
VIA4WD - via 4" wall direct	ARO2 - asymmetric reflector optic version 2	LED - high performance LED	80 - 80CRI 90 - 90CRI	375 - min. low output 375lm/ft 500 - medium output 500lm/ft 750 - max. high output 750lm/ft #### - other required lm/ft

				1	DMB
CHROMAWERX	LUMINAIRE LENGTH	VOLTAGE	DRIVER	ELECTRICAL	MOUNTING
DUO - tunable white 2	Available sections - 4', 6', 8', 10' & 12'	120 - 120V	DMX - to specify see pages 5 to 10	1-1 circuit	DMB - drywall
channel control 27k to 65k	#FT - nominal length in feet	277 - 277V	DA - Dali (duo only) local on-site commissioning is		mounting
SOLA - dim to warm single	(2' increments only)		required		bracket
channel control 22k to 35k	Continuous Run - for luminaires over 12'		0-10 - Single 0-10V input (Sola) or dual 0-10V input		
	Minimum Individual section 4'		for CCT/Intensity (Duo)		
			PSQO - Lutron T-Series 1% Tunable White (Duo only)		

FINISH	OPTIONS
W - matte white	FU - fuse
AL - aluminum	CU - custom
B - matte black	
CF# - custom finish specify RAL#	

DMX WALL CONTROLS To specify see pages 5 to 10

CROSS SECTION



VIA4WD - wall asymmetric

September 12, 2019

File Name: VIA4-TW-WALL-DIRECT-ASY-SPEC

Page: 1/10



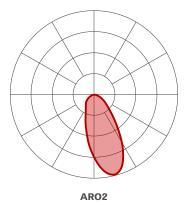




CHROMAWERX TUNABLE WHITE AND DIM TO WARM

PHOTOMETRICS

Please follow the multiplier tables to ensure correct lumen value. Lensing, CCT and CRI, will change the lumen output.



ARO2 Delivered Lumens for Flush at 35K 80CRI

Lumens per Foot	Total Lumens Per 4FT	Input Watts	LPW
375	1500	14	107
500	2000	19	106
750	3000	27.5	109

Multiplier - CCT/CRI

CCT (K)	Watts Multiplier		r LPW Multiplier	
	CRI80	CRI90	CRI80	CRI90
2700	1.05	1.26	0.95	0.79
3000	1.01	1.23	0.99	0.81
3500	1.00	1.20	1.00	0.84
4000	1.00	1.17	1.00	0.85
5000	0.90	1.09	1.11	0.92
6500	0.94	1.11	1.06	0.90

OPTICS

ASYMMETRIC REFRACTIVE OPTIC V. 2 (ARO2) - The Lumenwerx Asymmetric Refractive Optic V. 2 (ARO2) has a directional Gaussian light distribution with peak intensity at 20° above nadir and 55° FWHM (Full Width at Half Maximum) beam angle. ARO2 uses a highly reflective finished reflector combined with a matte beam shaping diffusing film to create a smooth, effective downward component without shadows or hot spots. No external shielding is required. Microstructure material applied to the snap-in lens provides the precise refractive power and visual comfort, while achieving high luminous efficacy over 109 lumens per watt.

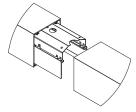
LIGHT SOURCE - LED

Custom linear array of alternating color temperature mid-flux LED's are mounted directly to the housing for optimal thermal performance. For the Duo products, a color temperature range from 2700K-6500K is achievable with color points on or below the black body curve. For the Sola products, a color temperature range from 2200K-3500K is controlled synchronously with intensity. Color consistency between fixtures is maintained to within 3SDCM. LEDs are operated at reduced drive current to optimize efficacy and lumen maintenance.

All LED's have been tested in accordance with IESNA LM-80-08 and the results have shown L80 lumen maintenance greater than 60,000 hours. Absolute product photometry is measured and presented in accordance with IESNA LM-79, unless otherwise indicated.

LUMINAIRE LENGTH

Via 4 is made up of standard 4, 6, 8, 10 and 12 foot sections that may be joined together to create longer continuous run lengths. Exact run length must be noted in the product code. The minimum individual section available is 4 foot, and continuous run lengths can be ordered in 2 foot increments. All individual sections are joined together onsite using the joiner kits provided. LumenWerx offers joiner kits that are extremely simple to work with in the field and result in a fixture that appears virtually seamless with no light leak at any connection.



joining system Via 4 direct

File Name: VIA4-TW-WALL-DIRECT-ASY-SPEC

Page: 2 / 10 September 12, 2019

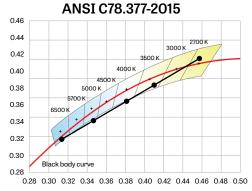






CHROMAWERX TUNABLE WHITE AND DIM TO WARM

CHROMAWERX - TUNABLE WHITE



ChromaWerx Sola is single-channel control that dims output while warming the color temperature in a pre-determined relationship. A simple digital or analog control sends a common signal to dual output digital drivers, which are programmed to adjust a specially populated LED array to emulate the effect of dimming a filament source. Dimming range is programmable but the default option runs from 3500K at 100% of full power to 2200K at 5% of full power. CRI is maintained above 80 throughout the dimming range.

ChromaWerx Duo is two-channel control. It uses an analog (0-10V) protocol for separate control of luminaire CCT and intensity or a digital (DMX, DALI) protocol for synchronous control of both warm and cool LED arrays to enable the user to set color temperature and light output. Commonly called "tunable white", ChromaWerx two-channel control provides the range of warm (2700K) to cool (6500K) color that can be useful for helping to entrain circadian rhythms, stimulate alertness for improved educational and work productivity, and compensate for jet lag, among other applications. The ChromaWerx drivers are programmed to limit maximum light output and power usage across all color temperatures. CRI is maintained above 80.

ELECTRICAL

DMX (Duo only)

Factory-Set adjustable output current electronic driver with 120-277V AC line input. Using DMX wall controls (optionally supplied by Lumenwerx) or an existing DMX control system, both channels of LEDs are independently adjustable. Each DMX driver can be independently addressed using the built-in RDM (Remote Device Management) in the field. Dimming down to 1% is attainable. Rated life (90% survivorship) of 50,000 hours at 50°C maximum ambient temperature. At maximum driver load, efficiency<84%, PF>0.9, THD<20%.

Dali (Duo Only)

Factory-Set adjustable output current electronic driver with 120-277V AC line input. Using an existing DALI control system (supplied by others), one control channel adjusts the fixture color temperature, and the other control channel adjusts fixture brightness. Dimming down to 1% is attainable. Rated life (90% survivorship) of 50,000 hours at 50°C maximum ambient temperature. At maximum driver load, efficiency<84%, PF>0.9, THD<20%.

<u>0-10V (Sola)</u>

Factory-set, adjustable output current LED driver with universal (120-277VAC) input. Using a single 0-10V control signal, the light output warms in color temperature as it dims down to 1% and 2200K. At maximum driver load, efficiency<86%, PF>0.9, THD<20%.

<u>0-10V (Duo)</u>

Factory-set adjustable output current LED driver with universal (120-277VAC) input. Controlled via two individual 0-10V signals, one for setting light output down to a minimum of 1% and the other for adjusting the CCT (default range of 2700K-6500K). Rated life of 50,000 hours at 70°C maximum driver case temperature and 100% load conditions. Typical efficiency of 86%, PF>0.9, THD<20% at 100% load conditions.

PSQ0 (Duo only)

Lutron T-Series 2-Channel tunable white drivers enable high-performance human centric lighting (HCL) applications. Digital control of color temperature (CCT) and intensity are achieved when used with the ESN T-Series tunable white controller as a part of a Lutron Quatum System.

MOUNTING OPTIONS

Fixtures may be horizontally mounted to the wall using a bracket. For long runs, a minimum of 6" from adjacent walls is required.

FINISH

Interior - 95%, reflective matte powder coated white paint

Exterior - matte white, matte black or aluminum powder coating.

Custom finishes are also available.

CONSTRUCTION

Housing - Extruded Aluminum (0.095" nominal) up to 90% Recycled Content Interior brackets - Die formed cold rolled sheet steel 18 gauge thick Joining system - Die cast Zinc (0.95" nominal)

Reflectors - Extruded Aluminum (0.070" nominal) up to 90% Recycled Content.

End caps - Die cast Aluminum (0.95" nominal)



Page: 3 / 10 September 12, 2019







CHROMAWERX TUNABLE WHITE AND DIM TO WARM

WEIGHT

Via 4 4ft - 11.45lbs - 5.2kg Via 48ft - 23.13lbs - 10.5kg Via 412ft - 34.58lbs - 15.7kg

CERTIFICATIONS

ETL - Rated for Indoor Dry/Damp locations. Conforms to UL Standard 1598 and certified to CAN/CSA Standard C22.2 No. 250.0.

WARRANTY

For all ChromaWerx products, LumenWerx provides a three-year limited warranty of electrical and mechanical performance of the luminaires, including the LED boards, drivers, and auxiliary electronics. LumenWerx will repair or replace defective luminaires or components at our discretion, provided they have been installed and operated in accordance with our specifications. Other limitations apply, please refer to the full warranty on our website.

Wall controllers are covered by the manufacturer warranty.

File Name: VIA4-TW-WALL-DIRECT-ASY-SPEC

September 12, 2019 Page: 4 / 10





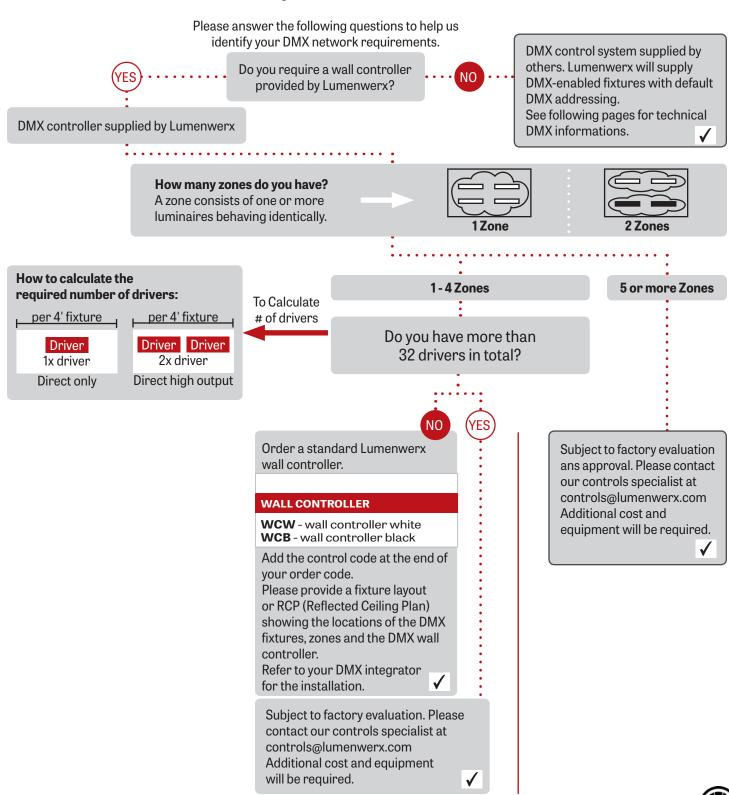




CHROMAWERX TUNABLE WHITE



A qualified DMX integrator is required to assure proper installation and commissioning of the DMX network. When placing the PO, please provide the <u>contact information of your</u> <u>DMX integrator</u>.



File Name: VIA4-TW-WALL-DIRECT-ASY-SPEC

Page: 5 / 10

September 12, 2019



www.lumenwerx.com (T) 514-225-4304 (F) 514-931-4862 © All rights are reserved to LumenWerx ULC. LumenWerx ULC. reserves the right to change or modify product specifications without notification

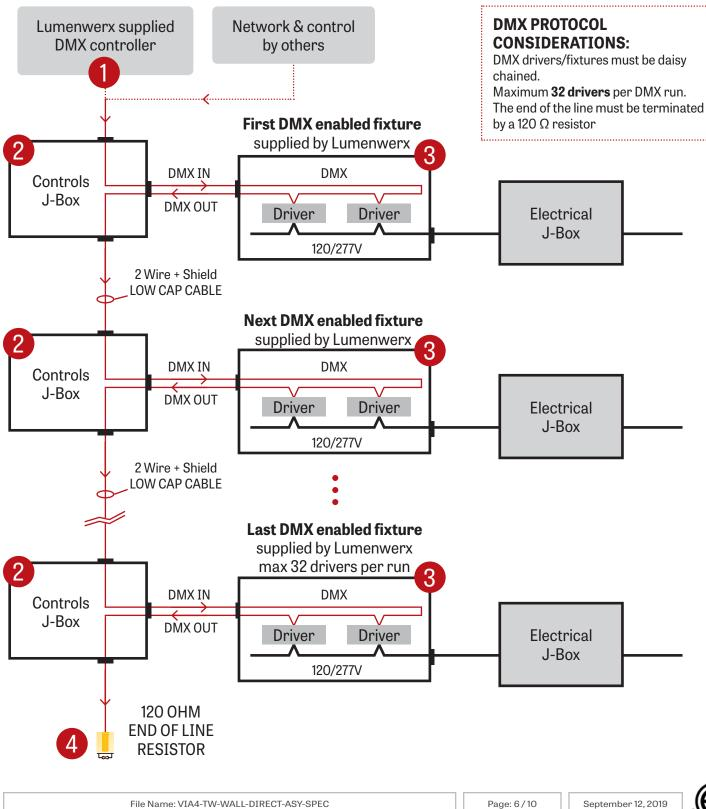
Intertek





CHROMAWERX TUNABLE WHITE

GENERIC DMX NETWORK ARCHITECTURE

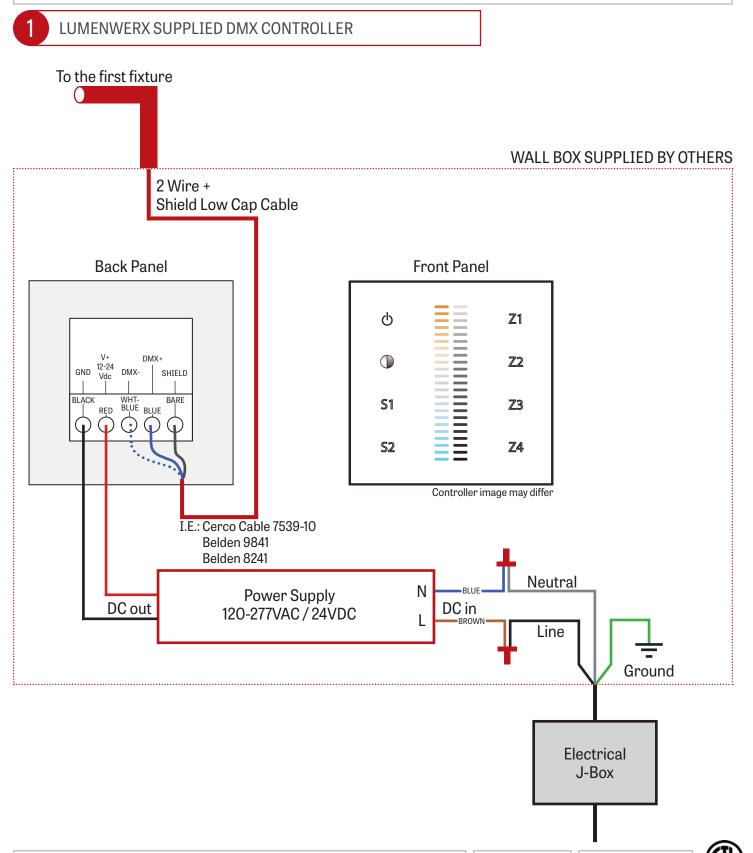








CHROMAWERX TUNABLE WHITE



www.lumenwerx.com (T) 514-225-4304 (F) 514-931-4862 © All rights are reserved to LumenWerx ULC. LumenWerx ULC. reserves the right to change or modify product specifications without notification

Page: 7 / 10

File Name: VIA4-TW-WALL-DIRECT-ASY-SPEC



September 12, 2019



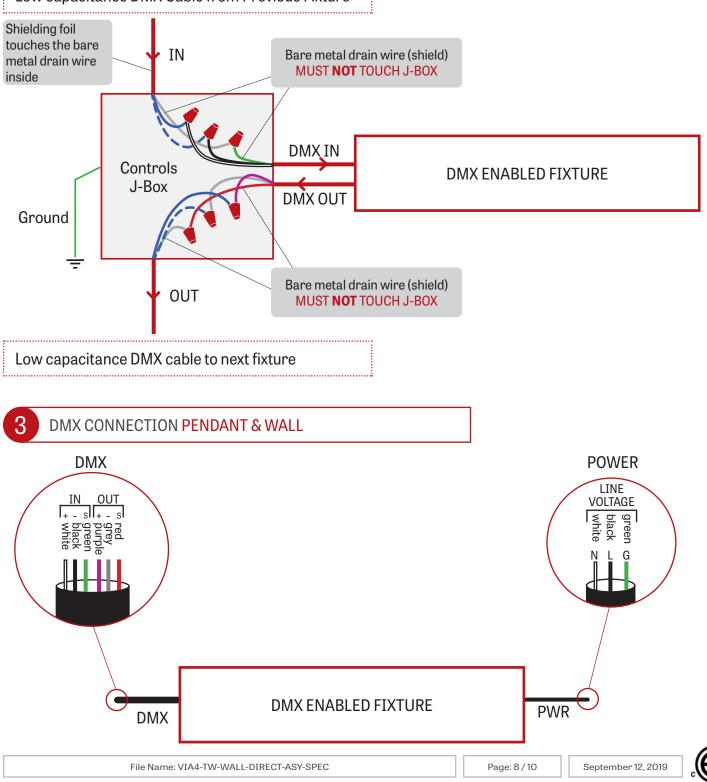
2



CHROMAWERX TUNABLE WHITE

J-BOX DMX DAISY CHAIN DETAIL

Low capacitance DMX Cable from Previous Fixture





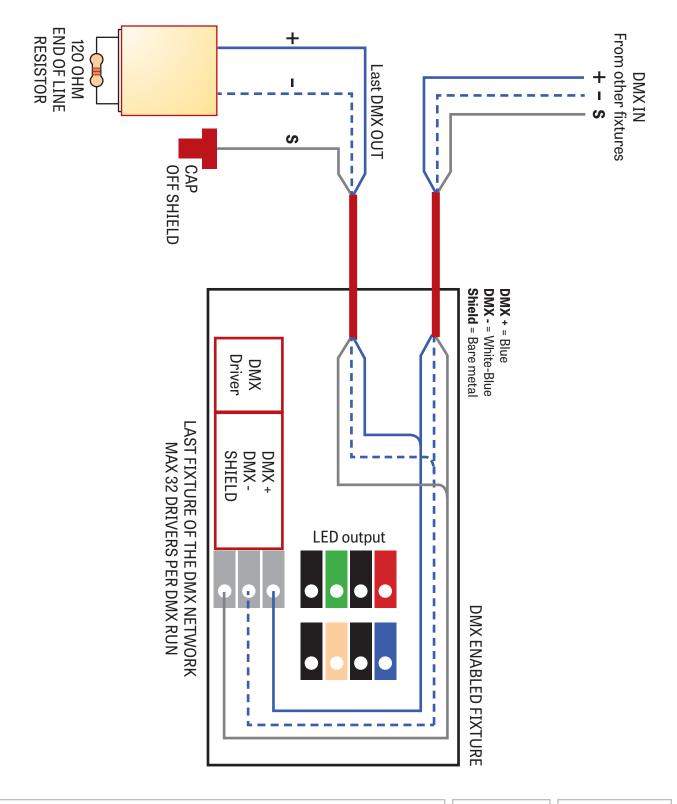


Λ



CHROMAWERX TUNABLE WHITE

DMX LAST FIXTURE DETAIL



File Name: VIA4-TW-WALL-DIRECT-ASY-SPEC

Page: 9 / 10 September 12, 2019



(4) Zone select:



CHROMAWERX TUNABLE WHITE

DMX WALL CONTROLLER

DUO 1-4 ZONE Z1 rh 4 Z2 2 **S**1 Ζ3 **Z4** 3 S2

(1) Power: Use this button to turn ON or OFF the fixture Use the color/brightness toggle button to chose between color/brightness. when Blue: brightness is selected, when (2) Brightness/CCT: Yellow: color is selected. (3) Slider:

Depending on the mode chosen in 2, the slider will allow the user to set desired color or brightness.

Up to 4 zones can be selected either independently or together. Once selected the commands will be sent to the zone identified by a Blue LED.

Default DMX Addresses: 1Warm 2 Cool

File Name: VIA4-TW-WALL-DIRECT-ASY-SPEC



www.lumenwerx.com (T) 514-225-4304 (F) 514-931-4862 © All rights are reserved to LumenWerx ULC. LumenWerx ULC. reserves the right to change or modify product specifications without notification

Intertek